Design-by-Contract (DbC)

Readings: OOSC2 Chapters 6, 7, 8, 11



EECS3311 A & E: Software Design Fall 2020

CHEN-WEI WANG

Learning Objectives



Upon completing this lecture, you are expected to understand:

- 1. Design by Contract (DbC): Motivation & Terminology
- **2.** Supporting *DbC* (Java vs. Eiffel): *Preconditions, Postconditions, Class Invariants*
- 3. Runtime Assertion Checking of Contracts

Part 1



Design by Contract (DbC): Motivation & Terminology

3 of 72

Motivation: Catching Defects - When?



- To minimize *development costs*, minimize *software defects*.
- Software Development Cycle:

Requirements \rightarrow *Design* \rightarrow *Implementation* \rightarrow Release

Q. Design or Implementation Phase?

Catch defects as early as possible.

Design and architecture	Implementation	Integration testing	Customer beta test	Postproduct release
1X*	5X	10X	15X	30X

- : The cost of fixing defects *increases exponentially* as software progresses through the development lifecycle.
- Discovering *defects* after **release** costs up to <u>30 times more</u> than catching them in the **design** phase.
- Choice of <u>design language</u> for your project is therefore of paramount importance.

Source: IBM Report

What this Course Is About (1)





What this Course Is About (2)



- Focus is *design*
 - o Architecture: (many) inter-related modules
 - o Specification: precise (functional) interface of each module
- For this course, having a prototypical, working implementation for your design suffices.
- A later <u>refinement</u> into more efficient data structures and algorithms is beyond the scope of this course.

[assumed from EECS2011, EECS3101]

- : Having a suitable language for **design** matters the most.
- Q: Is Java also a "good" design language?
- A: Let's first understand what a "good" design is.

Terminology: Contract, Client, Supplier



- A *supplier* implements/provides a service (e.g., microwave).
- A client uses a service provided by some supplier.
 - The client is required to follow certain instructions to obtain the service (e.g., supplier assumes that client powers on, closes door, and heats something that is not explosive).
 - If instructions are followed, the client would **expect** that the service does <u>what</u> is guaranteed (e.g., a lunch box is heated).
 - The client does not care how the supplier implements it.
- What then are the benefits and obligations os the two parties?

	benefits	obligations
CLIENT	obtain a service	follow instructions
SUPPLIER	assume instructions followed	provide a service

- There is a *contract* between two parties, violated if:
 - The instructions are not followed. [Client's fault]
- o Instructions followed, but service not satisfactory. [Supplier's fault]

Client, Supplier, Contract in OOP (1)



```
class Microwave {
  private boolean on;
  private boolean locked;
  void power() {on = true;}
  void lock() {locked = true;}
  void heat(Object stuff) {
    /* Assume: on && locked */
    /* stuff not explosive. */
} }
```

```
class MicrowaveUser
public static void main(...) {
    Microwave m = new Microwave();
    Object obj = ???;
    m.power(); m.lock();

    m.heat (obj);
}
```

Method call **m**.<u>heat(obj)</u> indicates a client-supplier relation.

- Client: resident class of the method call [MicrowaveUser]
- Supplier: type of context object (or call target) m [Microwave]



LASSONDE

Client, Supplier, Contract in OOP (2)

```
class Microwave {
  private boolean on;
  private boolean locked;
  void power() {on = true;}
  void lock() {locked = true;}
  void heat(Object stuff) {
    /* Assume: on && locked */
    /* stuff not explosive. */ }
    | class MicrowaveUser {
    public static void main(...) {
        Microwave m = new Microwave();
        Object obj = ???;
        m.power(); m.lock();
        m.heat(obj);
        | m.h
```

• The *contract* is *honoured* if:

Right **before** the method call

- State of m is as assumed: m.on==true and m.locked==ture
- The input argument obj is valid (i.e., not explosive).

Right after the method call : obj is properly heated.

- If any of these fails, there is a contract violation.
 - m.on or m.locked is false
 obj is an explosive
 A fault from the client is identified
 ⇒ MicrowaveUser's fault.
 ⇒ Method call will not start.
 - Method executed but obj not properly heated ⇒ Microwave's fault

9 of 72



What is a Good Design?

- A "good" design should explicitly and unambiguously describe
 the contract between clients (e.g., users of Java classes) and
 suppliers (e.g., developers of Java classes).
 We call such a contractual relation a specification.
- When you conduct *software design*, you should be guided by the "appropriate" contracts between users and developers.
 - Instructions to **clients** should *not be unreasonable*.
 - e.g., asking them to assemble internal parts of a microwave
 - Working conditions for suppliers should not be unconditional.
 e.g., expecting them to produce a microwave which can safely heat an explosive with its door open!
 - You as a designer should strike proper balance between obligations and benefits of clients and suppliers.
 - e.g., What is the obligation of a binary-search user (also benefit of a binary-search implementer)? [The input array is sorted.]
 - $\circ~$ Upon contract violation, there should be the fault of $\underline{\mbox{only one side}}.$
- This design process is called *Design by Contract (DbC)*.

Part 2.1



Supporting DbC in Java: Problem & 1st Attempt (No Contracts)

11 of 72

A Simple Problem: Bank Accounts



Provide an object-oriented solution to the following problem:

REQ1: Each account is associated with the *name* of its owner (e.g., "Jim") and an integer *balance* that is always positive.

REQ2: We may withdraw an integer amount from an account.

REQ3: Each bank stores a list of *accounts*.

REQ4: Given a bank, we may add a new account in it.

REQ5: Given a bank, we may *query* about the associated account of a owner (e.g., the account of "Jim").

REQ6: Given a bank, we may *withdraw* from a specific account, identified by its name, for an integer amount.

Let's first try to work on **REQ1** and **REQ2** in Java. This may not be as easy as you might think!



Playing the Various Versions in Java

• **Download** the Java project archive (a zip file) here:

```
https://www.eecs.yorku.ca/~jackie/teaching/lectures/2020/F/
EECS3311/codes/DbCIntro.zip
```

 Follow this tutorial to learn how to import an project archive into your workspace in Eclipse:

```
https://youtu.be/h-rgdQZg2qY
```

Follow this tutorial to learn how to enable assertions in Eclipse:

```
https://youtu.be/OEgRV4a5Dzg
```

13 of 72



V1: An Account Class

```
public class AccountV1 {
2
         private String owner;
3
         private int balance;
4
         public String getOwner() { return owner; }
5
         public int getBalance() { return balance; }
         public AccountV1(String owner, int balance)
                this.owner = owner; this.balance = balance;
8
         public void withdraw(int amount) {
10
               this.balance = this.balance - amount;
11
12
         public String toString() {
13
               return owner + "'s current balance is: " + balance;
14
15
```

- Is this a good design? Recall **REQ1**: Each account is associated with ... an integer balance that is *always positive*.
- This requirement is *not* reflected in the above Java code.

14 of 72

V1: Why Not a Good Design? (1)



```
public class BankAppV1 {
  public static void main(String[] args) {
    System.out.println("Create an account for Alan with balance -10:");
    AccountV1 alan = new AccountV1("Alan", -10);
    System.out.println(alan);
```

Console Output:

```
Create an account for Alan with balance -10: Alan's current balance is: -10
```

- Executing Account V1's constructor results in an account object whose <u>state</u> (i.e., values of attributes) is <u>invalid</u> (i.e.,
 Alan's balance is negative). ⇒ Violation of REQ1
- Unfortunately, both client and supplier are to be blamed:
 BankAppV1 passed an invalid balance, but the API of
 AccountV1 does not require that! ⇒ A lack of defined contract

15 of 72

V1: Why Not a Good Design? (2)



```
public class BankAppVI {
  public static void main(String[] args) {
    System.out.println("Create an account for Mark with balance 100:");
    AccountVI mark = new AccountV1("Mark", 100);
    System.out.println(mark);
    System.out.println("Withdraw -1000000 from Mark's account:");
    mark. withdraw(-1000000);
    System.out.println(mark);
```

```
Create an account for Mark with balance 100:
Mark's current balance is: 100
Withdraw -1000000 from Mark's account:
Mark's current balance is: 1000100
```

- Mark's account state is always valid (i.e., 100 and 1000100).
- Withdraw amount is never negative! ⇒ Violation of REQ2
- Again a lack of contract between BankAppV1 and AccountV1.



V1: Why Not a Good Design? (3)

```
public class BankAppV1 {
  public static void main(String[] args) {
    System.out.println("Create an account for Tom with balance 100:");
    AccountV1 tom = new AccountV1("Tom", 100);
    System.out.println(tom);
    System.out.println("Withdraw 150 from Tom's account:");
    tom. withdraw(150);
    System.out.println(tom);
```

```
Create an account for Tom with balance 100:
Tom's current balance is: 100
Withdraw 150 from Tom's account:
Tom's current balance is: -50
```

- Withdrawal was done via an "appropriate" reduction, but the resulting balance of Tom is invalid.
 ⇒ Violation of REQ1
- Again a lack of contract between BankAppV1 and AccountV1.

17 of 72



Part 2.2

18 of 72

Supporting DbC in Java: 2nd Attempt (Method Preconditions)

V1: How Should We Improve it? (1)



Preconditions of a method specify the precise circumstances under which that method can be executed.

```
    Precond. of divide (int x, int y)? [y != 0]
    Precond. of binSearch (int x, int[] xs)? [xs is sorted]
    Precond. of topoSort (Graph g)? [g is a DAG]
```

19 of 72

V1: How Should We Improve it? (2)



- The best we can do in Java is to encode the logical negations of preconditions as exceptions:
 - divide(int x, int y)
 throws DivisionByZeroException when y == 0.
 binSearch(int x, int[] xs)
 throws ArrayNotSortedException when xs is not sorted.
 topoSort(Graph g)
 throws NotDAGException when g is not directed and acyclic.
- Design your method by specifying the preconditions (i.e., service conditions for valid inputs) it requires, not the exceptions (i.e., error conditions for invalid inputs) for it to fail.
- Create V2 by adding exceptional conditions (an approximation of preconditions) to the constructor and withdraw method of the Account class.



V2: Preconditions ≈ **Exceptions**

```
public class AccountV2 {
     public Account V2 (String owner, int balance) throws
3
        BalanceNegativeException
4
5
       if( balance < 0 ) { /* negated precondition */</pre>
6
        throw new BalanceNegativeException(); }
       else { this.owner = owner; this.balance = balance; }
8
9
     public void withdraw(int amount) throws
10
        WithdrawAmountNegativeException, WithdrawAmountTooLargeException {
       if( amount < 0 ) { /* negated precondition */</pre>
11
        throw new WithdrawAmountNegativeException(); }
12
       else if (balance < amount) { /* negated precondition */</pre>
13
        throw new WithdrawAmountTooLargeException(); }
14
15
       else { this.balance = this.balance - amount; }
16
```

21 of 72

V2: Why Better than V1? (1)



```
Create an account for Alan with balance -10:
Illegal negative account balance.
```

L6: When attempting to call the constructor AccountV2 with a negative balance -10, a BalanceNegativeException (i.e., precondition violation) occurs, preventing further operations upon this invalid object.

22 of 72

V2: Why Better than V1? (2.1)



```
public class BankAppV2 {
     public static void main(String[] args) {
      System.out.println("Create an account for Mark with balance 100: ");
      try {
5
        Account V2 mark = new Account V2 ("Mark", 100);
        System.out.println(mark);
        System.out.println("Withdraw -1000000 from Mark's account:");
8
        mark. withdraw(-1000000);
        System.out.println(mark);
9
10
      catch (BalanceNegativeException bne) {
12
        System.out.println("Illegal negative account balance.");
13
14
      catch (WithdrawAmountNegativeException wane) {
15
        System.out.println("Illegal negative withdraw amount.");
16
17
      catch (WithdrawAmountTooLargeException wane) {
18
        System.out.println("Illegal too large withdraw amount.");
19
```

23 of 72

V2: Why Better than V1? (2.2)



Console Output:

```
Create an account for Mark with balance 100:
Mark's current balance is: 100
Withdraw -1000000 from Mark's account:
Illegal negative withdraw amount.
```

- L8: When attempting to call method withdraw with a negative amount -1000000, a WithdrawAmountNegativeException (i.e., precondition violation) occurs, preventing the withdrawal from proceeding.
- We should observe that adding preconditions to the supplier BankV2's code forces the client BankAppV2's code to get complicated by the try-catch statements.
- Adding clear contract (preconditions in this case) to the design should not be at the cost of complicating the client's code!!



V2: Why Better than V1? (3.1)

```
public class BankAppV2 {
     public static void main(String[] args) {
       System.out.println("Create an account for Tom with balance 100:");
      try {
5
        AccountV2 tom = new AccountV2("Tom", 100);
        System.out.println(tom);
        System.out.println("Withdraw 150 from Tom's account:");
        tom. withdraw (150);
9
        System.out.println(tom);
10
11
       catch (BalanceNegativeException bne) {
12
        System.out.println("Illegal negative account balance.");
13
14
       catch (WithdrawAmountNegativeException wane) {
15
        System.out.println("Illegal negative withdraw amount.");
16
17
       catch (WithdrawAmountTooLargeException wane) {
        System.out.println("Illegal too large withdraw amount.");
18
19
```

25 of 72

26 of 72

V2: Why Better than V1? (3.2)



Console Output:

```
Create an account for Tom with balance 100:
Tom's current balance is: 100
Withdraw 150 from Tom's account:
Illegal too large withdraw amount.
```

- L8: When attempting to call method withdraw with a positive but too large amount 150, a
 - WithdrawAmountTooLargeException (i.e., precondition violation) occurs, preventing the withdrawal from proceeding.
- We should observe that due to the added preconditions to the supplier BankV2's code, the client BankAppV2's code is forced to repeat the long list of the try-catch statements.
- Indeed, adding clear contract (preconditions in this case)
 should not be at the cost of complicating the client's code!!

V2: Why Still Not a Good Design? (1)



```
public class AccountV2 {
     public Account V2 (String owner, int balance) throws
        BalanceNegativeException
4
5
       if( balance < 0 ) { /* negated precondition */</pre>
6
        throw new BalanceNegativeException(); }
7
       else { this.owner = owner; this.balance = balance; }
8
     public void withdraw(int amount) throws
10
        WithdrawAmountTooLargeException, WithdrawAmountTooLargeException {
11
       if( amount < 0 ) { /* negated precondition */</pre>
12
        throw new WithdrawAmountNegativeException(); }
13
       else if ( balance < amount ) { /* negated precondition */</pre>
14
        throw new WithdrawAmountTooLargeException(); }
15
       else { this.balance = this.balance - amount; }
```

- Are all the *exception* conditions (¬ *preconditions*) appropriate?
- What if amount == balance when calling withdraw?

27 of 72

V2: Why Still Not a Good Design? (2.1)



```
public class BankAppV2 {
     public static void main(String[] args) {
      System.out.println("Create an account for Jim with balance 100:");
      try {
5
        Account V2 jim = new Account V2 ("Jim", 100);
        System.out.println(jim);
        System.out.println("Withdraw 100 from Jim's account:");
        jim. withdraw(100);
9
        System.out.println(jim);
10
11
      catch (BalanceNegativeException bne) {
12
        System.out.println("Illegal negative account balance.");
13
14
      catch (WithdrawAmountNegativeException wane) {
15
        System.out.println("Illegal negative withdraw amount.");
16
17
      catch (WithdrawAmountTooLargeException wane) {
18
        System.out.println("Illegal too large withdraw amount.");
```



V2: Why Still Not a Good Design? (2.2)

```
Create an account for Jim with balance 100:
Jim's current balance is: 100
Withdraw 100 from Jim's account:
Jim's current balance is: 0
```

L9: When attempting to call method withdraw with an amount 100 (i.e., equal to Jim's current balance) that would result in a **zero** balance (clearly a violation of **REQ1**), there should have been a *precondition* violation.

Supplier Account V2's exception condition balance < amount has a missing case:

- Calling withdraw with amount == balance will also result in an invalid account state (i.e., the resulting account balance is zero).
- : L13 of Account V2 should be balance <= amount.

29 of 72





Supporting DbC in Java: 3rd Attempt (Class Invariants)





- Even without fixing this insufficient *precondition*, we could have avoided the above scenario by *checking at the end of each method that the resulting account is valid*.
 - ⇒ We consider the condition this.balance > 0 as invariant throughout the lifetime of all instances of Account.
- Invariants of a class specify the precise conditions which all instances/objects of that class must satisfy.

- The best we can do in Java is encode invariants as assertions:
 - o CSMajorStudent: assert this.gpa >= 4.5
 - BinarySearchTree: assert this.inOrder() is sorted
 - Unlike exceptions, assertions are not in the class/method API.
- Create V3 by adding *assertions* to the end of constructor and withdraw method of the Account class.

31 of 72

V3: Class Invariants ≈ Assertions



```
public class Account V3 {
     public Account V3 (String owner, int balance) throws
3
        BalanceNegativeException
4
5
       if(balance < 0) { /* negated precondition */</pre>
        throw new BalanceNegativeException(); }
7
       else { this.owner = owner; this.balance = balance; }
8
       assert this.getBalance() > 0 : "Invariant: positive balance";
9
10
     public void withdraw(int amount) throws
11
        WithdrawAmountNegativeException, WithdrawAmountTooLargeException {
12
       if(amount < 0) { /* negated precondition */</pre>
13
        throw new WithdrawAmountNegativeException(); }
14
       else if (balance < amount) { /* negated precondition */</pre>
15
        throw new WithdrawAmountTooLargeException(); }
16
       else { this.balance = this.balance - amount; }
17
       assert this.getBalance() > 0 : "Invariant: positive balance";
18
```

30 of 72

V3: Why Better than V2?



```
public class BankAppV3 {
2
     public static void main(String[] args) {
       System.out.println("Create an account for Jim with balance 100:");
      try { AccountV3 jim = new AccountV3("Jim", 100);
            System.out.println(jim);
6
            System.out.println("Withdraw 100 from Jim's account:");
            jim. withdraw(100);
8
            System.out.println(jim); }
9
            /* catch statements same as this previous slide:
10
             * V2: Why Still Not a Good Design? (2.1) */
     Create an account for Jim with balance 100:
     Jim's current balance is: 100
     Withdraw 100 from Jim's account:
     Exception in thread "main"
```

L8: Upon completion of jim.withdraw(100), Jim has a zero balance, an assertion failure (i.e., invariant violation) occurs, preventing further operations on this invalid account object.

java.lang.AssertionError: Invariant: positive balance

V3: Why Still Not a Good Design?



Let's recall what we have added to the method withdraw:

- From V2: exceptions encoding negated preconditions
- From V3: assertions encoding the class invariants

```
public class AccountV3 {
  public void withdraw(int amount) throws
    WithdrawAmountNegativeException, WithdrawAmountTooLargeException {
    if( amount < 0 ) { /* negated precondition */
        throw new WithdrawAmountNegativeException(); }
    else if ( balance < amount ) { /* negated precondition */
        throw new WithdrawAmountTooLargeException(); }
    else { this.balance = this.balance - amount; }
    assert this.getBalance() > 0 : "Invariant: positive balance"; }
```

However, there is *no contract* in withdraw which specifies:

- Obligations of supplier (Account V3) if preconditions are met.
- Benefits of client (BankAppV3) after meeting preconditions.
 - ⇒ We illustrate how problematic this can be by creating V4, where deliberately mistakenly implement withdraw.

34 of 72

Part 2.4



Supporting DbC in Java: 4th Attempt (Faulty Implementation)

35 of 72

V4: withdraw implemented incorrectly? (1) LASSONDE



```
public class AccountV4 {
  public void withdraw(int amount) throws
  WithdrawAmountNegativeException, WithdrawAmountTooLargeException
  { if(amount < 0) { /* negated precondition */
       throw new WithdrawAmountNegativeException(); }
  else if (balance < amount) { /* negated precondition */
       throw new WithdrawAmountTooLargeException(); }
  else { /* WRONT IMPLEMENTATION */
       this.balance = this.balance + amount; }
  assert this.getBalance() > 0 :
       owner + "Invariant: positive balance"; }
```

- Apparently the implementation at L11 is wrong.
- Adding a positive amount to a valid (positive) account balance would not result in an invalid (negative) one.
- ⇒ The class invariant will **not** catch this flaw.
- When something goes wrong, a good design (with an appropriate contract) should report it via a contract violation.





```
public class BankAppV4 {
2
    public static void main(String[] args) {
3
      System.out.println("Create an account for Jeremy with balance 10\phi:");
      try { Account V4 | jeremy = new Account V4 ("Jeremy", 100);
4
5
            System.out.println(jeremy);
6
            System.out.println("Withdraw 50 from Jeremy's account:");
            jeremy. withdraw(50);
            System.out.println(jeremy); }
      /* catch statements same as this previous slide:
       * V2: Why Still Not a Good Design? (2.1) */
```

```
Create an account for Jeremy with balance 100:
Jeremy's current balance is: 100
Withdraw 50 from Jeremy's account:
Jeremy's current balance is: 150
```

L7: Resulting balance of Jeremy is valid (150 > 0), but withdrawal ⇒ Violation of REQ2 was done via an *mistaken* increase.

37 of 72

Part 2.5



Supporting DbC in Java: 5th Attempt (Method Postconditions)



V4: How Should We Improve it?



• *Postconditions* of a method specify the precise conditions which it will satisfy upon its completion.

This relies on the assumption that right before the method starts, its preconditions are satisfied (i.e., inputs valid) and invariants are satisfied (i.e,. object state valid).

- Postcondition of double divide(int x, int y)? [Result \times y == x] • Postcondition of boolean binSearch(int x, int[] xs)? [$x \in xs \iff \mathbf{Result}$]
- The best we can do in Java is, similar to the case of invariants, encode postconditions as *assertions*.

But again, unlike exceptions, these assertions will not be part of the class/method API.

• Create V5 by adding assertions to the end of withdraw method of the Account class.

39 of 72

V5: Postconditions ≈ Assertions



```
public class Account V5 {
     public void withdraw(int amount) throws
3
        WithdrawAmountNegativeException, WithdrawAmountTooLargeException {
       int oldBalance = this.balance;
5
       if(amount < 0) { /* negated precondition */</pre>
6
        throw new WithdrawAmountNegativeException(); }
7
       else if (balance < amount) { /* negated precondition */</pre>
        throw new WithdrawAmountTooLargeException(); }
       else { this.balance = this.balance - amount; }
       assert this.getBalance() > 0 :"Invariant: positive balance";
11
       assert this.getBalance() == oldBalance - amount :
         "Postcondition: balance deducted"; }
```

A postcondition typically *relates* the *pre-execution value* and the **post-execution value** of each relevant attribute (e.g., balance in the case of withdraw).

⇒ Extra code (L4) to capture the pre-execution value of balance for the comparison at **L11**.

V5: Why Better than V4?



```
public class BankAppV5 {
2
     public static void main(String[] args) {
      System.out.println("Create an account for Jeremy with balance 10\phi:");
      try { AccountV5 jeremy = new AccountV5("Jeremy", 100);
5
            System.out.println(jeremy);
6
            System.out.println("Withdraw 50 from Jeremy's account:");
            jeremy. withdraw(50);
8
            System.out.println(jeremy); }
9
            /* catch statements same as this previous slide:
10
             * V2: Why Still Not a Good Design? (2.1) */
     Create an account for Jeremy with balance 100:
    Jeremy's current balance is: 100
     Withdraw 50 from Jeremy's account:
     Exception in thread "main"
       java.lang.AssertionError: Postcondition: balance deducted
```

L8: Upon completion of <code>jeremy.withdraw(50)</code>, Jeremy has a wrong balance 150, an assertion failure (i.e., postcondition violation) occurs, preventing further operations on this invalid account object.

41 of 72

Part 2.6



44 of 72

Supporting DbC: Java vs. Eiffel





	Improvements Made	Design <i>Flaws</i>	
V1	_	Complete lack of Contract	
V2	Added exceptions as method preconditions	Preconditions not strong enough (i.e., with missing cases) may result in an invalid account state.	
V3	Added assertions as class invariants	_	
V4	Deliberately changed withdraw's implementation to be incorrect.	Incorrect implementations do not necessarily result in a state that violates the class invariants.	
V5	Added assertions as method postconditions	-	

- In Versions 2, 3, 4, 5, **preconditions** approximated as *exceptions*.
 - © These are *not preconditions*, but their *logical negation*.
 - © Client BankApp's code complicated by repeating the list of try-catch statements.
- In Versions 3, 4, 5, class invariants and postconditions approximated as assertions.
 Unlike exceptions, these assertions will not appear in the API of withdraw.
 Potential clients of this method cannot know: 1) what their benefits are; and 2) what their suppliers' obligations are.
- © For postconditions, extra code needed to capture pre-execution values of attributes.

 43 of 72

V5: Contract between Client and Supplier



	benefits	obligations
BankAppV5.main	balance deduction	amount non-negative
(CLIENT)	positive balance	amount not too large
BankV5.withdraw	amount non-negative	balance deduction
(SUPPLIER)	amount not too large	positive balance

		benefits	obligations	
_	CLIENT	postcondition & invariant	precondition	
_	SUPPLIER	precondition	postcondition & invariant	

DbC in Java



DbC is possible in Java, but not appropriate for your learning:

• *Preconditions* of a method:

Supplier

- Encode their logical negations as exceptions.
- In the beginning of that method, a list of if-statements for throwing the appropriate exceptions.

Client

- A list of try-catch-statements for handling exceptions.
- *Postconditions* of a method:

Supplier

Encoded as a list of assertions, placed at the end of that method.

Client

- All such assertions do not appear in the API of that method.
- *Invariants* of a class:

Supplier

Encoded as a list of assertions, placed at the end of every method.

Client

All such assertions do not appear in the API of that class.

45 of 72



DbC in Eiffel: Supplier

DbC is supported natively in Eiffel for supplier:

```
create
     make
feature -- Attributes
     owner : STRING
     balance : INTEGER
feature -- Constructors
     make(nn: STRING; nb: INTEGER)
           require -- precondition
                 positive_balance: nb > 0
                 owner ·= nn
                 balance := nb
           end
feature -- Commands
     withdraw(amount: INTEGER)
           require -- precondition
                 non negative amount: amount > 0
                 affordable_amount: amount <= balance -- problematic, why?
                 balance := balance - amount
           ensure -- postcondition
                 balance_deducted: balance = old balance - amount
           end
invariant -- class invariant
     positive_balance: balance > 0
end
46 of 72
```

DbC in Eiffel: Contract View of Supplier



Any potential **client** who is interested in learning about the kind of services provided by a **supplier** can look through the *contract view* (without showing any implementation details):

```
class ACCOUNT
create
feature -- Attributes
     owner : STRING
     balance : INTEGER
feature -- Constructors
     make(nn: STRING; nb: INTEGER)
          require -- precondition
                 positive_balance: nb > 0
feature -- Commands
     withdraw(amount: INTEGER)
           require -- precondition
                 non_negative_amount: amount > 0
                 affordable_amount: amount <= balance -- problematic, why?
           ensure -- postcondition
                 balance_deducted: balance = old balance - amount
invariant -- class invariant
     positive_balance: balance > 0
```

47 of 72

DbC in Eiffel: Anatomy of a Class



```
class SOME_CLASS
create
   -- Explicitly list here commands used as constructors
feature -- Attributes
   -- Declare attribute here
feature -- Commands
   -- Declare commands (mutators) here
feature -- Queries
   -- Declare queries (accessors) here
invariant
   -- List of tagged boolean expressions for class invariants
end
```

- Use feature clauses to group attributes, commands, queries.
- Explicitly declare list of commands under create clause, so that they can be used as class constructors.

[See the groups panel in Eiffel Studio.]

- The *class invariant invariant* clause may be omitted:
 - o There's no class invariant: any resulting object state is acceptable.

The class invariant is equivalent to writing invariant true



DbC in Eiffel: Anatomy of a Command

```
some_command (x: SOME_TYPE_1; y: SOME_TYPE_2)
-- Description of the command.
require
-- List of tagged boolean expressions for preconditions
local
-- List of local variable declarations
do
-- List of instructions as implementation
ensure
-- List of tagged boolean expressions for postconditions
end
```

- The *precondition* require clause may be omitted:
 - o There's no precondition: any starting state is acceptable.
 - The precondition is equivalent to writing require *true*
- The *postcondition ensure* clause may be omitted:
 - o There's no postcondition: any resulting state is acceptable.
- The postcondition is equivalent to writing ensure true



DbC in Eiffel: Anatomy of a Query

```
some_query (x: SOME_TYPE_1; y: SOME_TYPE_2): SOME_RT
    -- Description of the query.
require
    -- List of tagged boolean expressions for preconditions
local
    -- List of local variable declarations
do
    -- List of instructions as implementation
    Result := ...
ensure
    -- List of tagged boolean expressions for postconditions
end
```

- Each query has a predefined variable Result.
- Implicitly, you may think of:
 - First line of the query declares Result: SOME_RT
 - Last line of the query return the value of Result.
 - ⇒ Manipulate **Result** so that its last value is the desired result.

50 of 72

Part 3



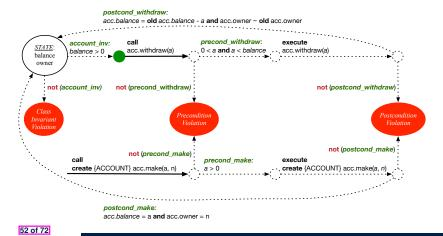
DbC in Eiffel: Runtime Checking

51 of 72

Runtime Monitoring of Contracts (1)



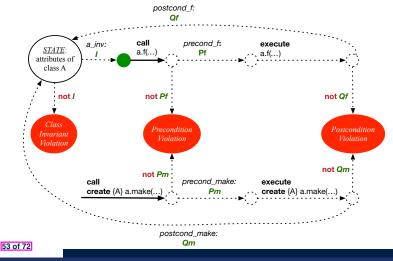
In the specific case of ACCOUNT class with creation procedure make and command withdraw:





Runtime Monitoring of Contracts (2)

In general, class $\[mathbb{C}$ with creation procedure $\[mathbb{cp}$ and any feature $\[mathbb{f}$:



Runtime Monitoring of Contracts (3)



- All contracts are specified as Boolean expressions.
- Right before a feature call (e.g., acc.withdraw(10)):
 - The current state of acc is called the pre-state.
 - Evaluate feature withdraw's pre-condition using current values of attributes and queries.
 - Cache values (implicitly) of all expressions involving the old keyword in the post-condition.
 - e.g., cache the value of *old* balance via old_balance := balance
- Right after the feature call:
 - The current state of acc is called the post-state.
 - Evaluate class ACCOUNT's invariant using current values of attributes and queries.
 - Evaluate feature withdraw's post-condition using both current and "cached" values of attributes and gueries.

54 of 72

Experimenting Contract Violations in Eiffel



• **Download** the Eiffel project archive (a zip file) here:

https://www.eecs.yorku.ca/~jackie/teaching/lectures/2020/F/ EECS3311/codes/DbCIntroEiffel.zip

- Unzip and compile the project in Eiffel Studio.
- Follow the in-code comments to re-produce the various
 contract violations and understand from the stack trace how
 they occur.

55 of 72

DbC in Eiffel: Precondition Violation (1.1)



The **client** need not handle all possible contract violations:

```
class BANK_APP
inherit
ARGUMENTS
create
  make
feature -- Initialization
  make
    -- Run application.
local
    alan: ACCOUNT
  do
    -- A precondition violation with tag "positive_balance"
    create {ACCOUNT} alan.make ("Alan", -10)
  end
end
```

By executing the above code, the runtime monitor of Eiffel Studio will report a *contract violation* (precondition violation with tag "positive_balance").

DbC in Eiffel: Precondition Violation (1.2)







DbC in Eiffel: Precondition Violation (2.1)



The client need not handle all possible contract violations:

```
class BANK_APP
inherit

ARGUMENTS
create

make
feature -- Initialization

make
   -- Run application.
local

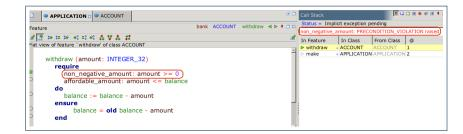
mark: ACCOUNT

do
   create {ACCOUNT} mark.make ("Mark", 100)
   -- A precondition violation with tag "non_negative_amount"
   mark.withdraw(-1000000)
end
end
```

By executing the above code, the runtime monitor of Eiffel Studio will report a contract violation (precondition violation with tag "non_negative_amount").

DbC in Eiffel: Precondition Violation (2.2)





59 of 72

DbC in Eiffel: Precondition Violation (3.1)



The **client** need not handle all possible contract violations:

By executing the above code, the runtime monitor of Eiffel Studio will report a *contract violation* (precondition violation with tag "affordable_amount").

DbC in Eiffel: Precondition Violation (3.2)





61 of 72

DbC in Eiffel: Class Invariant Violation (4.1) LASSONDE



The **client** need not handle all possible contract violations:

```
class BANK_APP
inherit

ARGUMENTS
create

make
feature -- Initialization

make
   -- Run application.
local
   jim: ACCOUNT
do
   create {ACCOUNT} tom.make ("Jim", 100)
   jim.withdraw(100)
   -- A class invariant violation with tag "positive_balance"
end
end
```

By executing the above code, the runtime monitor of Eiffel Studio will report a *contract violation* (class invariant violation with tag "positive_balance").

DbC in Eiffel: Class Invariant Violation (4.2) LASSONDE





63 of 72

DbC in Eiffel: Postcondition Violation (5.1)



The **client** need not handle all possible contract violations:

```
class BANK_APP
inherit ARGUMENTS
create make
feature -- Initialization
  make
    -- Run application.
local
    jeremy: ACCOUNT
    do
    -- Faulty implementation of withdraw in ACCOUNT:
    -- balance := balance + amount
    create {ACCOUNT} jeremy.make ("Jeremy", 100)
    jeremy.withdraw(150)
    -- A postcondition violation with tag "balance_deducted"
end
end
```

By executing the above code, the runtime monitor of Eiffel Studio will report a *contract violation* (postcondition violation with tag "balance_deducted").

DbC in Eiffel: Postcondition Violation (5.2)





65 of 72

Beyond this lecture...



- 1. Review your Lab0 tutorial about how DbC is supported in Eiffel.
- 2. Explore in Eclipse how contract checks are manually-coded: https://www.eecs.yorku.ca/~jackie/teaching/lectures/

2020/F/EECS3311/codes/DbCIntro.zip

3. Recall the 4th requirement of the bank problem (see here):

REQ4 : Given a bank, we may add a new account in it.

Design the header of this add method, implement it, and

encode proper pre-condition and *post-condition* for it.

- Q. What postcondition can you think of? Does it require any skill from EECS1090? What attribute value(s) do you need to manually store in the *pre-state*?
- 4. 3 short courses which will help your labs and project:
 - Eiffel Syntax: here.
 - Common Syntax/Type Errors in Eiffel: here.
 - Drawing Design Diagrams: here.

66 of 72

Index (1)



Learning Objectives

Part 1

Motivation: Catching Defects – When?

What this Course Is About (1)

What this Course Is About (2)

Terminology: Contract, Client, Supplier

Client, Supplier, Contract in OOP (1)

Client, Supplier, Contract in OOP (2)

What is a Good Design?

Part 2.1

A Simple Problem: Bank Accounts

67 of 72

Index (2)



Playing with the Various Versions in Java

V1: An Account Class

V1: Why Not a Good Design? (1)

V1: Why Not a Good Design? (2)

V1: Why Not a Good Design? (3)

Part 2.2

V1: How Should We Improve it? (1)

V1: How Should We Improve it? (2)

V2: Preconditions ≈ Exceptions

V2: Why Better than V1? (1)

V2: Why Better than V1? (2.1)

Index (3)



V2: Why Better than V1? (2.2)

V2: Why Better than V1? (3.1)

V2: Why Better than V1? (3.2)

V2: Why Still Not a Good Design? (1)

V2: Why Still Not a Good Design? (2.1)

V2: Why Still Not a Good Design? (2.2)

Part 2.3

V2: How Should We Improve it?

V3: Class Invariants ≈ Assertions

V3: Why Better than V2?

V3: Why Still Not a Good Design?

69 of 72

LASSONDE SCHOOL OF ENGINEERING

Index (4)

Part 2.4

V4: withdraw implemented incorrectly? (1)

V4: withdraw implemented incorrectly? (2)

Part 2.5

V4: How Should We Improve it?

V5: Postconditions ≈ Assertions

V5: Why Better than V4?

Part 2.6

Evolving from V1 to V5

V5: Contract between Client and Supplier

DbC in Java

70 of 72

Index (5)



DbC in Eiffel: Supplier

DbC in Eiffel: Contract View of Supplier

DbC in Eiffel: Anatomy of a Class

DbC in Eiffel: Anatomy of a Command

DbC in Eiffel: Anatomy of a Query

Part 3

Runtime Monitoring of Contracts (1)

Runtime Monitoring of Contracts (2)

Runtime Monitoring of Contracts (3)

Experimenting Contract Violations in Eiffel

DbC in Eiffel: Precondition Violation (1.1)

71 of 72

Index (6)



DbC in Eiffel: Precondition Violation (1.2)

DbC in Eiffel: Precondition Violation (2.1)

DbC in Eiffel: Precondition Violation (2.2)

DbC in Eiffel: Precondition Violation (3.1)

DbC in Eiffel: Precondition Violation (3.2)

DbC in Eiffel: Class Invariant Violation (4.1)

DbC in Eiffel: Class Invariant Violation (4.2)

DbC in Eiffel: Postcondition Violation (5.1)

DbC in Eiffel: Postcondition Violation (5.2)

Beyond this lecture...