| EECS3311 Fall 2019 | Name (Print): | |
|------------------------|---------------|--|
| Practice Exam | | |
| 2019-12-06 | Prism Login | |
| Time Limit: 90 Minutes | | |
| Software Design | Signature | |
| | | |

This exam contains 11 pages (including this cover page) and 5 problems.

Check to see if any pages are missing.

Enter **all** requested information on the top of this page before you start the exam, and put your initials on the top of every page, in case the pages become separated.

This is a closed book exam, and **no** data sheets are permitted.

Attempt all questions. Answer each question in the boxed space provided.

The following rules apply:

• NO QUESTIONS DURING THE TEST.

- If a question is ambiguous or unclear, then please write your assumptions and proceed to answer the question.
- Write in valid Eiffel syntax wherever required.
- Where descriptive answers are requested, use complete sentences and paragraphs. Be precise and concise.
- Organize your work, in a reasonably neat and coherent way, in the space provided. Work scattered all over the page without a clear ordering will receive very little credit.
- Mysterious or unsupported answers will not receive credit. A correct answer, unsupported by calculations or explanation will receive no credit; an incorrect answer supported by substantially correct calculations and explanations might still receive partial credit.
- All answers must appear in the boxed areas in this booklet. In the worst case, if you feel you need more space, use the back of the pages; clearly indicate when you have done this.

Do not write in this table which contains your raw mark scores.

| Problem | Points | Score |
|---------|--------|-------|
| 1 | 20 | |
| 2 | 10 | |
| 3 | 15 | |
| 4 | 15 | |
| 5 | 40 | |
| Total: | 100 | |

Eiffel Basics

- 1. All parts of this question are independent of each other.
 - (a) The following Eiffel code does not compile, which line (or lines)? Why?

class ACCOUNT 1 $\mathbf{2}$ balance: **INTEGER** 3 deposit (a: **INTEGER**) -- Deposit amount 'a' into current account. 4 5do balance = balance + a6 7 ensure 8 $balance_decreased: balance := old balance + a$ 9 end 10end

of 4 points]

(b) The following Eiffel code does not compile, which line (or lines)? Why?

```
1
   class ACCOUNT
 2
      balance: INTEGER
3
      withdraw (a: INTEGER)
            -- Withdraw amount 'a' from current account.
 4
 5
         require
6
            enough_balance: old balance -a \ge 0
 7
         do
             balance = old balance - a
8
9
         end
10
   end
```

of 4 points]

ſ

(c) The following Eiffel code does not compile, which line (or lines)? Why?

```
class ACCOUNT
1
 \mathbf{2}
       balance: INTEGER
3
         do -- Implementation is omitted here.
         end
4
5
       withdraw (a: INTEGER)
            -- Withdraw amount 'a' from current account.
 6
 7
         do
8
             balance := balance - a
9
         ensure
10
             balance = old balance - a
```

- 11 **end**
- 12 **end**

of 4 points]

(d) The following Eiffel code implements a Boolean query that can be used as a test case. It compiles and returns *True*, but it is potentially problematic, why? How do you fix it?

```
test_account_withdraw: BOOLEAN
1
 \mathbf{2}
       local
          acc: ACCOUNT
3
 4
       do
 5
          -- initialize an account with credit of 10 dollars
          create acc.make (10)
6
 7
          Result := acc.balance = 0 and acc.credit = 10
 8
9
          -- withdraw 9 dollars from current account
10
          acc.withdraw(9)
11
          Result := acc.balance = -9 and acc.credit = 10
12
       end
```

of 4 points]

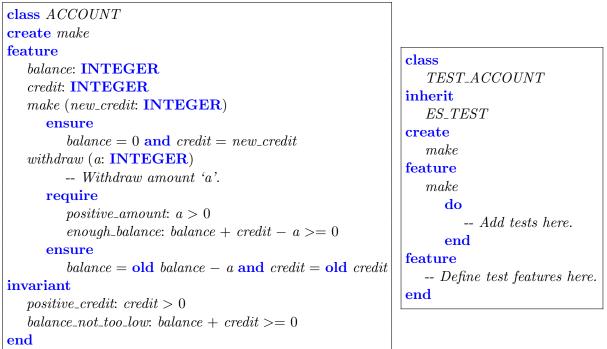
(e) The following Eiffel code implements a command which withdraws from an account whose current balance is greater than the argument amount a. It compiles, but it is problematic, which line? Why? How do you fix it?

Note: You do *not* need to worry about the postcondition for this command.

```
1
    class BANK
2
       accounts: ARRAY[ACCOUNT]
3
       withdraw_from (i: INTEGER; a: INTEGER)
            -- Withdraw amount 'a' from account stored as the 'i'th item in 'accounts'.
 4
 5
         require
               positive\_amount: a > 0
 6
               enough_balance: accounts.valid_index (i) and accounts [i].balance > a
 7
8
         do
9
             accounts[i].withdraw(a)
10
         end
    end
11
```

Writing Unit Tests for Contracts

2. Consider the following Eiffel code for: 1) the contract view of the ACCOUNT class; and 2) its (client) test class:



You can assume that the two invariant constraints are correct: the credit is always positive, and the balance may go negative, provided that it is not smaller than -credit (i.e., 0-credit).

(a) You are required to write a test case which verifies that the current precondition for the withdraw feature in class ACCOUNT is not too weak. Consider the following use case: say an account object acc is created with an initial credit value of 10, and a subsequent call of acc.withdraw(11) should cause a precondition violation with the corresponding tag. Your have two tasks (both written in valid Eiffel syntax): 1) Convert this use case to a feature test_withdraw_precondition_not_too_weak; and 2) Write the line of code, appearing in the make feature of class TEST_ACCOUNT, that adds this feature as a test case. Hint: You should first decide whether to implement this feature as a command or a query.

ſ

(b) You are required to write a test case which verifies that the current precondition for the withdraw feature in class ACCOUNT is not too strong. Consider the following use case: say an account object acc is created with an initial credit value of 10, and a subsequent call of acc.withdraw(10) should not cause any precondition violations.

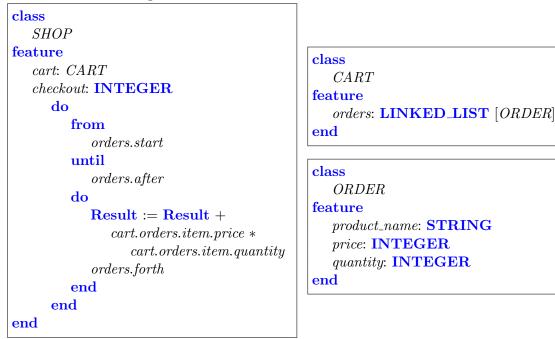
Your have **two** tasks (both written in valid Eiffel syntax): **1)** Convert this use case to a feature *test_withdraw_precondition_not_too_strong*; and **2)** Write the line of code, appearing in the *make* feature of class *TEST_ACCOUNT*, that adds this feature as a test case.

Hint: You should first decide whether to implement this feature as a command or a query.

of 5 points]

Information Hiding and the Iterator Pattern

3. Consider the following three classes:



Each shop object contains a cart of orders. The *checkout* feature calculates the total amount that is due for the current cart of orders.

(a) The above design violates the principle of **information hiding**. How? Your answer should clearly explain **all** of the following:

- who the supplier is and who the client is;
- the problem on the supplier side; and
- the problem on the client side.

- of 5 points]
- (b) One way to resolve the above problem is to apply the iterator pattern to it. Your task is to draw a BON diagram detailing the new design after the iterator pattern is implemented. Your diagram must include **all** of the following:
 - all necessary deferred and effective classes and features;
 - all necessary client-supplier and inheritance relations;
 - an *expanded* view of the *SHOP* class showing how the *checkout* feature is changed.

Genericity: Design

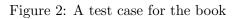
4. Figure 1 shows the design (omitting contracts) of a book that stores people's records of any types, implemented using two arrays. It is assumed that the stored records are indexed by the set of names (i.e., an existing name maps to a single record, whereas an existing record might be associated with multiple names).

```
class BOOK
create make
feature
make
-- Initialize an empty book.
add (r: ANY; n: STRING)
-- Add an entry to the book.
get (n: STRING): ANY
-- The associated record of person with name 'n'.
find (r: ANY): ARRAY[STRING]
-- Names of people whose associated records are equal to 'r'.
feature {NONE} -- Implementation
names: ARRAY[STRING]
records: ARRAY[STRING]
end
```

Figure 1: Design of A Book of Any Records

Consider the following Eiffel test case for the above design of book (Figure 1). The feature $day_of_the_week$ is a query defined in the *DATE* class, which returns an integer value, ranging from 1 to 7, representing the current date's day of the week (1 for Sunday, 7 for Saturday, and so on).

```
test_book: BOOLEAN
 1
 \mathbf{2}
       local
 3
          b: BOOK
          birthday: DATE
 4
          phone_number: STRING
 5
 6
       do
 7
          create b.make
          create phone_number.make_from_string ("416-967-1010")
8
          b.add (phone_number, "Jared")
 9
10
          create birthday.make (1975, 4, 10)
          b.add (birthday, "David")
11
          Result := b.get ("David"). day_of_the_week = 4
12
13
       end
```



(a) The above Eiffel code (Figure 2) does not compile, which line? Why?

of 3 points]

(b) Write, in valid Eiffel syntax, the fix for making the identified line in part (a) compile. **Hint:** Consider an explicit *cast* via the *attached* expression in Eiffel.

of 3 points]

(c) Improve the design shown in Figure 1 (page7) by creating a new class *GENERIC_BOOK*. This new class declares a generic parameter for the type of stored records. In your answer, show both the class declaration and feature signatures (do not worry about implementations or contracts).

of 3 points]

(d) Consider the above test case in Figure 2 (page7). Say the client decides to have the local variable b as a book that stores dates only. How should the declaration in Line 3 be changed using a generic book?

of 3 points]

(e) After the fix from part (d) on Figure 2 (page7), the code does not compile, which line? Why?

of 3 points]

2019-12-06

Genericity: Contracts and Implementations

5. All parts of this question are related to your new design of a generic book from Question 4 (c).

Contracts

(a) An invariant for the *GENERIC_BOOK* class is formally specified as:

 $\begin{array}{l} \forall i,j: INTEGER \mid \\ names.valid_index(i) \land names.valid_index(j) & \\ names[i] \sim names[j] \Rightarrow i = j \end{array}$

That is, there are no duplicates of strings stored in the *names* array (since book records are indexed by string names). Convert this mathematical expression to valid Eiffel using the *across* syntax. **Hints:** Consider nesting two *across* expressions, and using the |..| operator to create *iterable* integer interval expressions.

of 10 points]

ſ

(b) The precondition of feature add(r, n) is formally specified as:

```
\forall name : STRING \mid name \in names \bullet \neg (name \sim n)
```

That is, each string in the *names* array is not equal to the argument name n to be added. Convert this mathematical expression to valid Eiffel using the *across* syntax.

of 3 points

(c) The postcondition of feature add(r, n) asserts that: 1) sizes of the names and records arrays are both incremented by one; and 2) the argument name n and record r are inserted to the end of the names array and records array, respectively. Write this postcondition in valid Eiffel syntax.

Hint: Consider using the *count*, *lower*, and/or *upper* features from the ARRAY class.

(d) The precondition of feature get(n) is formally specified as:

 $\exists name : STRING \mid name \in names \bullet name \sim n$

That is, there exists a string in the *names* array that is equal to the argument name n. Convert this mathematical expression to valid Eiffel using the *across* syntax.

- of 3 points]
- (e) The postcondition of feature find(r) asserts that if the argument record r exists in the book, then the returned array is non-empty. Convert this into valid Eiffel syntax.
 Hints: Do not use the if ... then ... else ... end instruction to write this contract; instead, consider using a combination of the logical negation and implication, and the *is_empty* and *has* features from the ARRAY class.

of 3 points

(f) Since both features get(n) and find(r) are queries, they should **not** modify the state of the current account. So they have the same postcondition which asserts that the *pre-state* values of the two implementation arrays *names* and *records* are equal to their *post-state* values. Write these two constraints in valid Eiffel syntax.

of 6 points]

Implementations

(g) Write in valid Eiffel syntax the implementation for the *add* feature. Start your answer with the signature of *add*. **Hints:** Write your implementation in terms of the two array attributes *names* and *dates*. You may declare local variables if necessary. Consider using the *force(v: G; i: INTEGER)* or *put(v: G; i: INTEGER)* feature from the *ARRAY* class.

ſ

(h) Write in valid Eiffel syntax the implementation for the *find* feature. Start your answer with the signature of *find*. **Hints:** Write your implementation in terms of the two array attributes *names* and *dates*. You may declare local variables if necessary. Consider using the *force(v: G; i: INTEGER)* or *put(v: G; i: INTEGER)* feature from the *ARRAY* class.

of 7 points]

ſ