Java By Abstraction: Chapter 9

Inheritance

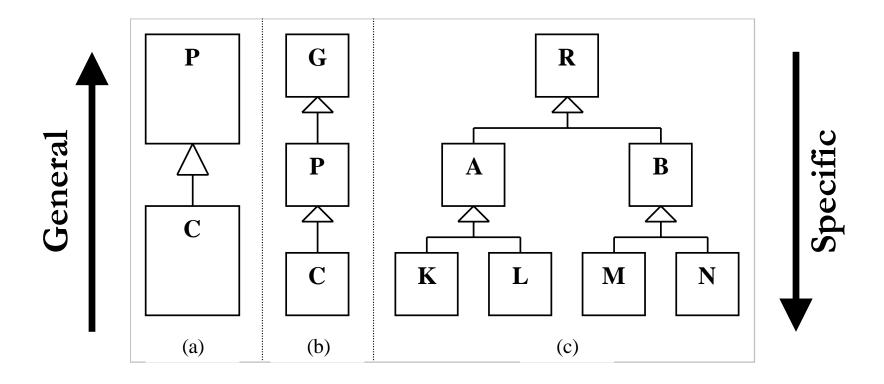
What is Inheritance?

- A thing sometimes can be described as a specialized type of another thing
 - E.g., a car is a particular type of vehicle
 - E.g., a dog is a particular type of animal
 - E.g., a laptop is a particular type of computer
 - E.g., a cell phone is a particular type of telephone
- Similarly, a class sometimes can be described as an extension or abstraction of another class
- The extended class (child) inherits all the features of the original class (parent) and can implements new/different features for its particular purpose

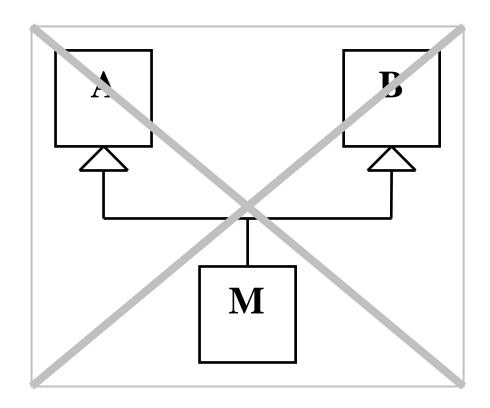
Definition and Terminology

- Child (class) = Subclass
- Parent (class) = Superclass
- When C inherits from P, every feature of P is in C
- "C inherits from P" = "C extends P"
- Inheritance = "is-a" relationship = specialization
- Inheritance hierarchy: (graphical) organization of classes related by inheritance

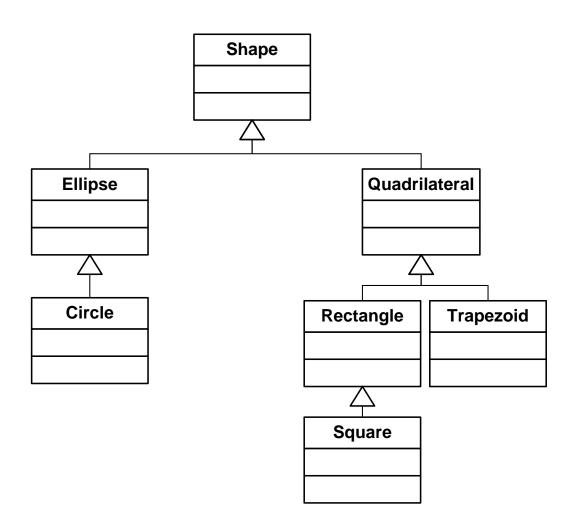
UML Representation



No Multiple Inheritance



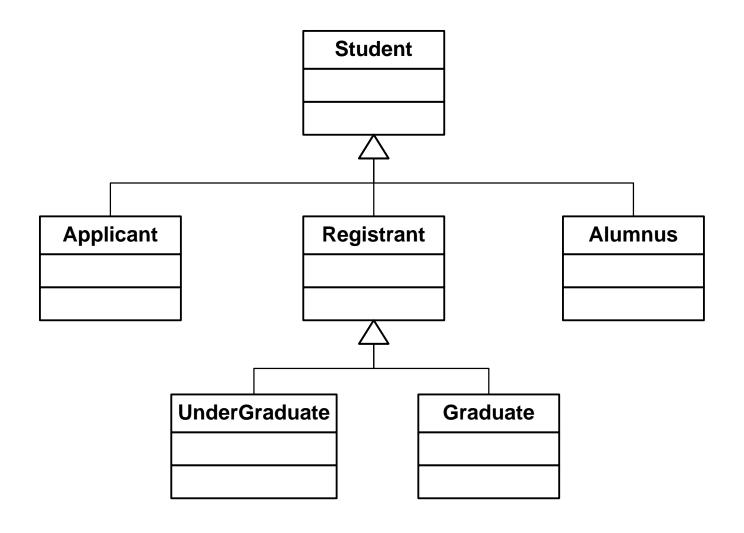
Example Shape Hierarchy



Example

- Situation: The University wants a program to manage information about past, present, and future students
- Task: Give a UML class diagram illustrating the inheritance hierarchy
 - Identify the specific types of students
 - Identify how they relate using "is-a" relationships

Student Inheritance Hierarchy



Overriding or Shadowing Parent Methods

- Child class sometimes requires a method with specialized implementation to take advantage of features not available in the parent class
- Overriding:
 - Child class keeps parent method's signature and return type
- Shadowing:
 - Child class keeps parent method's name only (number or types of parameter are different)
 - Like overloading, but spans parent and child classes

Inheritance Example: CreditCard

- CreditCard class:
 - Charge purchases
 - Pay balance
- RewardCard class:
 - (similar features of CreditCard class)
 - Earn reward points

Inheritance Example: CreditCard

- Some features are common:
 - Credit limit
 - Card balance
 - Issue date
 - Expiry date
 - Card number
 - Holder's name
- Some features are unique to RewardCards
 - Points balance

Inheritance Example: CreditCard

- Examine the API of CreditCard and RewardCard
- Identify inherited features
- Identify overridden features

• Other inheritance hierarchies are detailed on pages 357 - 359

The Substitutability Principle

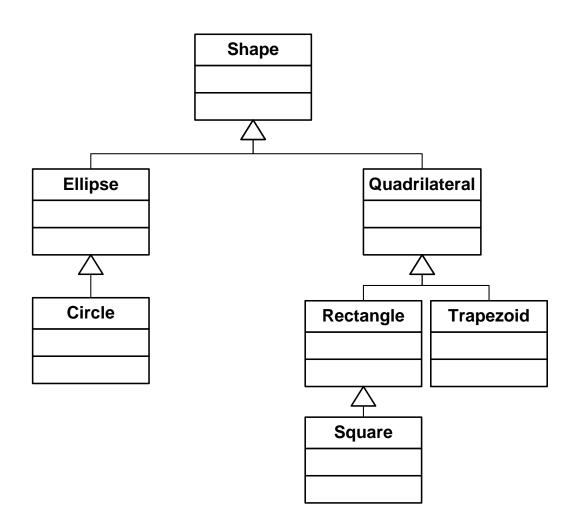
• "When a parent is expected, a child is accepted"

- This allows the same code to process both parent classes and their (grand) children
- For example, a program intended to handle CreditCard objects will be able to handle RewardCard objects without modification

Substitutability Example

- The following is correct:
 - CreditCard cc1 = new CreditCard(9, "Adam");
 - CreditCard cc2 = new RewardCard(9, "Adam");
 - Subsequently, any method that can be called on a CreditCard can also be called on a RewardCard
- The following is NOT correct (why?):
 - RewardCard rc = new CreditCard(9, "Adam");

Example Shape Hierarchy



CSE1020 W09 (Steven C.)

Example Shape Hierarchy

- Ellipse: a rounded shape
 - Circle: an ellipse whose height and width are equal
- Thus, a circle is an ellipse, but an ellipse is not necessarily a circle
- Quadrilateral: a four-sided shape
 - Rectangle: a quadrilateral with four sides meeting at 90°
 - Square: a rectangle with four sides of equal length
- Thus, a square is a rectangle, but a rectangle is not necessarily a square

instanceof Operator

- Used to test if a reference points to an instance of the parent or child class
 - CreditCard cc1 = new CreditCard(9, "Adam");
 - CreditCard cc2 = new RewardCard(9, "Adam");
 - cc1 instanceof CreditCard \rightarrow true
 - cc2 instanceof RewardCard → true
 - cc2 instanceof CreditCard → true (by substitutability)
 - cc1 instanceof RewardCard → false

Early and Late Binding

- Binding: validation of a method call
- Early binding:
 - Occurs at compile-time
 - Binding failure results in a compile-time error (i.e., cannot find method)
- Late binding:
 - Applicable only when (explicit) inheritance is used
 - Occurs at run-time

Binding Example One

- CreditCard cc2 = new RewardCard(9, "Adam");
 cc2. getBalance();
- Early binding:
 - Verifies "getBalance()" method in CreditCard class
- Late binding:
 - Determines cc2 points to a RewardCard object
 - Cannot find "getBalance()" method in RewardCard because "getBalance()" was not overridden in RewardCard
 - Calls "getBalance()" method in CreditCard class instead

Binding Example Two

- CreditCard cc2 = new RewardCard(9, "Adam");
 cc2.charge(500.00);
- Early binding:
 - Verifies "charge(double amount)" is a method in the CreditCard class
- Late binding:
 - Determines cc2 points to a RewardCard object
 - Calls "charge(double amount)" method in RewardCard class

Polymorphism

• The ability of a method to take on various forms

- Occurs when early binding targets a method in a parent class and late binding targets the method with the same signature in a (grand) child class
 - E.g.: the "charge(double amount)" method from the previous example

The Need to Cast

- Wrong:
 - CreditCard cc2 = new RewardCard(9, "Adam");
 balance = cc2.getPointBalance();
 - Early binding will fail because CreditCard does not have a "getPointBalance()" method
- Correct:
 - CreditCard cc2 = new RewardCard(9, "Adam");
 if (cc2 instanceof RewardCard)
 balance = ((RewardCard)cc2).getPointBalance();
 }

Abstract Classes and Interfaces

• Interfaces:

- Define only method signatures
- Methods have no implemented body
- Allow implementer to define class requirements to other implementers

• Abstract classes:

- Only some (not all) methods are implemented
- Allow implementers implement some methods and define requirements for others

Abstract Classes and Interfaces (Client View)

- Classes: public class ClassName
- Abstract: public abstract class *ClassName*
- Interface: public interface InterfaceName
- Interface names appear in *italics* in the API
- Both can be used as types for declarations
- Neither can be instantiated
 - Look for a class that extends it or a (static) method that returns a pre-made instance of it
 - E.g., Try to create an instance of Calendar

Obligatory Inheritance

- The Object class is the root of all inheritance hierarchies
- The Object class defines methods applicable to and required by all Java classes.
 - equals(Object other)
 - toString()
 - •
- To ensure all classes have these methods, all classes implicitly extend the Object class