Inheritance (Part 4)

Abstract Classes

Abstract Classes

- sometimes you will find that you want the API for a base class to have a method that the base class cannot define
 - e.g. you might want to know what a **Dog**'s bark sounds like but the sound of the bark depends on the breed of the dog
 - you want to add the method bark to Dog but only the subclasses of Dog can implement bark

Abstract Classes

- sometimes you will find that you want the API for a base class to have a method that the base class cannot define
 - e.g. you might want to know the breed of a **Dog** but only the subclasses have information about the breed
 - you want to add the method getBreed to Dog but only the subclasses of Dog can implement getBreed

- ▶ if the base class has methods that only subclasses can define and the base class has fields common to all subclasses then the base class should be abstract
 - if you have a base class that just has methods that it cannot implement then you probably want an interface
- abstract :
 - (dictionary definition) existing only in the mind
- ▶ in Java an abstract class is a class that you cannot make instances of
 - e.g. http://docs.oracle.com/javase/7/docs/api/java/util/AbstractList.html

- an abstract class provides a partial definition of a class
 - the "partial definition" contains everything that is common to all of the subclasses
 - the subclasses complete the definition
- an abstract class can define fields and methods
 - subclasses inherit these
- an abstract class can define constructors
 - subclasses must call these
- an abstract class can declare abstract methods
 - subclasses must define these (unless the subclass is also abstract)

Abstract Methods

 an abstract base class can declare, but not define, zero or more abstract methods

```
public abstract class Dog
{
    // fields, ctors, regular methods
    public abstract String getBreed();
}
```

the base class is saying "all Dogs can provide a String describing the breed, but only the subclasses know enough to implement the method"

Abstract Methods

- the non-abstract subclasses must provide definitions for all abstract methods
 - consider getBreed in Mix

```
public class Mix extends Dog
{ // stuff from before...
  @Override
  public String getBreed() {
    if(this.breeds.isEmpty()) {
      return "mix of unknown breeds";
    StringBuffer b = new StringBuffer();
    b.append("mix of");
    for(String breed : this.breeds) {
      b.append(" " + breed);
    return b.toString();
```

PureBreed

- a purebreed dog is a dog with a single breed
 - one String field to store the breed
- note that the breed is determined by the subclasses
 - the class PureBreed cannot give the breed field a value
 - but it can implement the method getBreed
- the class PureBreed defines an field common to all subclasses and it needs the subclass to inform it of the actual breed
 - ▶ PureBreed is also an abstract class

```
public abstract class PureBreed extends Dog
  private String breed;
  public PureBreed(String breed) {
    super();
    this.breed = breed;
  public PureBreed(String breed, int size, int energy) {
    super(size, energy);
    this.breed = breed;
```

```
@Override public String getBreed()
{
  return this.breed;
}
```

Subclasses of PureBreed

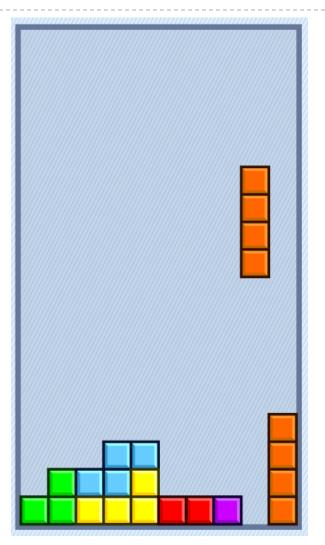
- the subclasses of PureBreed are responsible for setting the breed
 - consider Komondor

Komondor

```
public class Komondor extends PureBreed
  private final String BREED = "komondor";
  public Komondor() {
    super(BREED);
  public Komondor(int size, int energy) {
    super(BREED, size, energy);
  // other Komondor methods...
```

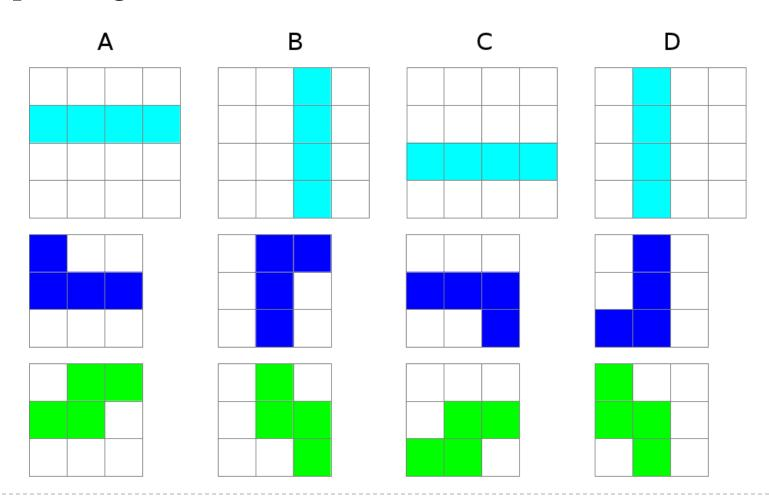
Another example: Tetris

- played with 7 standard blocks called tetriminoes
- blocks drop from the top
- player can move blocks left, right, and down
- player can spin blocks left and right



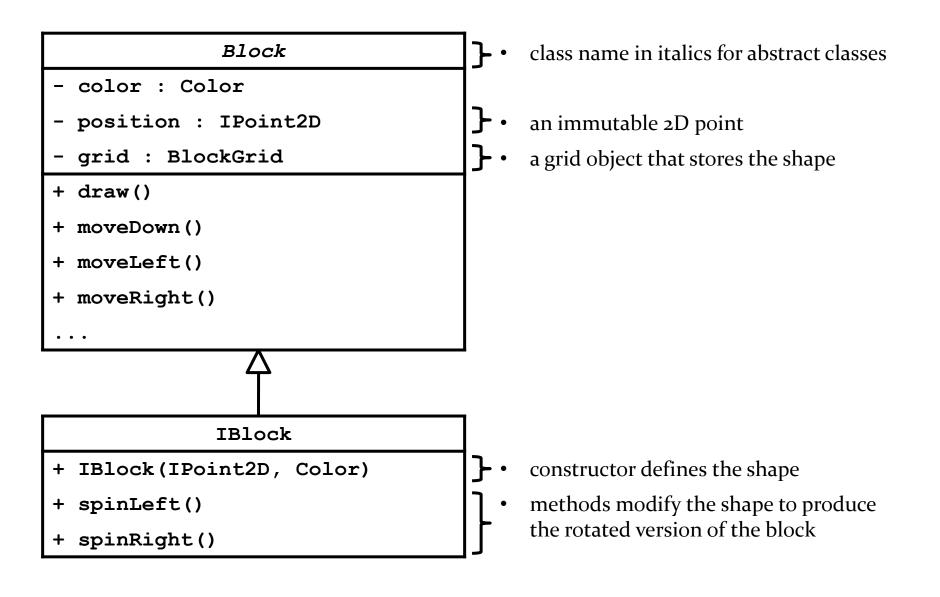
Tetriminoes

spinning the I, J, and S blocks



Tetriminoes

- features common to all tetriminoes
 - has-a color
 - has-a shape
 - has-a position
 - draw
 - move left, right, and down
- features unique to each kind of tetrimino
 - the actual shape
 - spin left and right



Inheritance (Part 5)

Static Features; Interfaces

Static Fields and Inheritance

- static fields behave the same as non-static fields in inheritance
 - public and protected static fields are inherited by subclasses, and subclasses can access them directly by name
 - private static fields are not inherited and cannot be accessed directly by name
 - but they can be accessed/modified using public and protected methods

Static Fields and Inheritance

- the important thing to remember about static fields and inheritance
 - there is only one copy of the static field shared among the declaring class and all subclasses
- consider trying to count the number of **Dog** objects created by using a static counter

```
// the wrong way to count the number of Dogs created
public abstract class Dog {
  // other fields...
                                          protected, not private, so that
  static protected int numCreated = 0;
                                          subclasses can modify it directly
  Dog() {
    // ...
    Dog.numCreated++;
  public static int getNumberCreated() {
    return Dog.numCreated;
  // other contructors, methods...
```

```
// the wrong way to count the number of Dogs created
public class Mix extends Dog
  // fields...
  Mix()
    super();
    Mix.numCreated++;
  // other contructors, methods...
```

```
// too many dogs!
public class TooManyDogs
  public static void main(String[] args)
    Mix mutt = new Mix();
    System.out.println( Mix.getNumberCreated() );
prints 2
```

What Went Wrong?

- there is only one copy of the static field shared among the declaring class and all subclasses
 - Dog declared the static field
 - Dog increments the counter everytime its constructor is called
 - ▶ Mix inherits and shares the single copy of the field
 - ▶ Mix constructor correctly calls the superclass constructor
 - which causes numCreated to be incremented by Dog
 - ▶ Mix constructor then incorrectly increments the counter

Counting Dogs and Mixes

- suppose you want to count the number of Dog instances and the number of Mix instances
 - Mix must also declare a static field to hold the count
 - somewhat confusingly, **Mix** can give the counter the same name as the counter declared by **Dog**

```
public class Mix extends Dog
  // other fields...
  private static int numCreated = 0; // bad style
  public Mix()
    super();  // will increment Dog.numCreated
    // other Mix stuff...
    numCreated++; // will increment Mix.numCreated
  // ...
```

Hiding Fields

- note that the Mix field numCreated has the same name as an field declared in a superclass
 - whenever numCreated is used in Mix, it is the Mix version of the field that is used
- ▶ if a subclass declares an field with the same name as a superclass field, we say that the subclass field hides the superclass field
 - considered bad style because it can make code hard to read and understand
 - should change numCreated to numMixCreated in Mix

Static Methods and Inheritance

there is a significant difference between calling a static method and calling a non-static method when dealing with inheritance

- there is no dynamic dispatch on static methods
 - therefore, you cannot override a static method

```
public abstract class Dog {
  private static int numCreated = 0;
  public static int getNumCreated() {
    return Dog.numCreated;
public class Mix {
  private static int numMixCreated = 0;
                                                 notice no @Override
  public static int getNumCreated() {
    return Mix.numMixCreated:
public class Komondor {
  private static int numKomondorCreated = 0;
                                                 notice no @Override
  public static int getNumCreated() {
    return Komondor.numKomondorCreated;
```

```
public class WrongCount {
  public static void main(String[] args) {
    Dog mutt = new Mix();
    Dog shaggy = new Komondor();
    System.out.println( mutt.getNumCreated() );
    System.out.println( shaggy.getNumCreated() );
    System.out.println( Mix.getNumCreated() );
    System.out.println( Komondor.getNumCreated() );
prints 2
       1
```

What's Going On?

- there is no dynamic dispatch on static methods
- because the declared type of mutt is Dog, it is the Dog version of getNumCreated that is called
- because the declared type of shaggy is Dog, it is the Dog version of getNumCreated that is called

Hiding Methods

- notice that Mix.getNumCreated and Komondor.getNumCreated work as expected
- ▶ if a subclass declares a static method with the same name as a superclass static method, we say that the subclass static method hides the superclass static method
 - you cannot override a static method, you can only hide it
 - hiding static methods is considered bad form because it makes code hard to read and understand

- the client code in WrongCount illustrates two cases of bad style, one by the client and one by the implementer of the Dog hierarchy
 - the client should not have used an instance to call a static method
 - 2. the implementer should not have hidden the static method in **Dog**